info@instat.gov.al www.instat.gov.al Tel: +355 4 2222 411 Faks: +355 4 2222 411



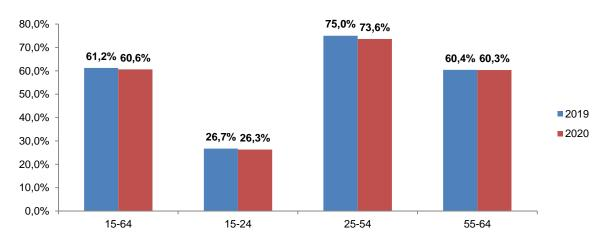
Labour Market 2020

Tiranë, May 04, 2021: Over the year 2020, according to Labour Force Survey estimates, labour force is 1,407,934 persons. Females account for 44.6 % of the labour force and males for 55.4 % of it. Employed are 1,243,321 persons, from which females account for 44.5 % and males for 55.5 %. The number of unemployed is estimated in 164,613 persons, of which 45.5 % are females and 54.5 % are males.

The labour force participation rate for the population aged 15-64 years old is 69.1 %. For male population aged 15-64, the labour force participation rate is 15.9 percentage points higher than females.

The employment rate for the population aged 15-64 years old is 60.6 %. Employment rate for females is 53.6 % and for males is 67.8 %. The gender gap in employment for this age-group is 14.2 percentage points.

Fig.1 Employment rate by age-groups, 2020



Source: INSTAT, Labour Force Survey

The services and agricultural sectors have the highest share of employed with respectively 43.4 % and 36.1 % of the total employment. According to the 2020 survey estimates, it results that 46.1 % of employed are paid employees, 33.3 % are self-employed (with employees or without employees) and 20.6 % are contributing family workers.

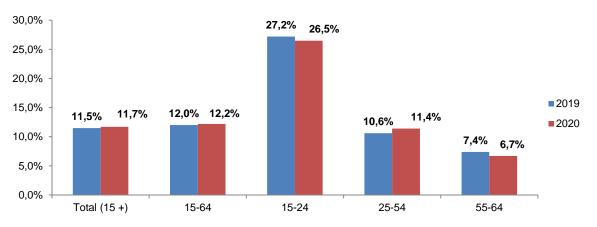
The official unemployment rate, for the population 15 years old and over, is 11.7 % increasing by 0.2 percentage points compared to 2019. For males, the unemployment rate is 0.4 percentage points higher than for females.

For dissemination 04/05/2021

Page 2 Labour Market 2020

Youth (15-24 years old) unemployment rate is 26.5 %, (27.0 % for males and 25.9 % for females). Compared to the previous year, youth unemployment rate has decreased by 0.7 percentage points.

Fig.2 Unemployment rate by age-groups, 2020

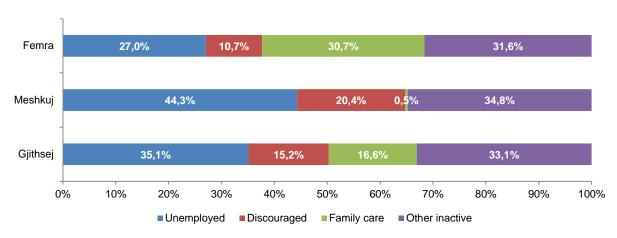


Source: INSTAT, Labour Force Survey

Over the year 2020, youth aged 15-29 years old neither in employment nor in education or training account for 27.9 % of the same age group population.

In the group of youth aged 15-29 years old neither in employment nor in education or training, 35.1 % are classified as unemployed. The other part is outside the labour force because they are discouraged workers (15.2 %), or fulfilling domestic and family responsibilities (16.6 %), or inactive for other reasons (33.1 %).

Fig.3 Youth (15-29 years old) neither in employment nor in education or training by labour market status, 2020



Source: INSTAT, Labour Force Survey

Page 3 Labour Market 2020

Regions

An analysis by regions, indicates that in 2020, prefectures with the highest (15-64 years) employment rates are: Gjirokastër (69.0 %) and Korçë (61.1 %), whereas the prefectures with the lowest employment rate are Lezhë (33.7 %) and Dibër (44.7 %). The prefectures with the highest unemployment rate are Lezhë, with 22.2 % and Vlorë with 16.6 %.

In 2020, in the prefecture of Tirana, employment in agriculture constitutes a very small percentage of the total employment (7.3 %). The major part of employed persons is engaged in the services sector (66.3 %). The sector of industry presents an important share of employment as well (26.3 %).

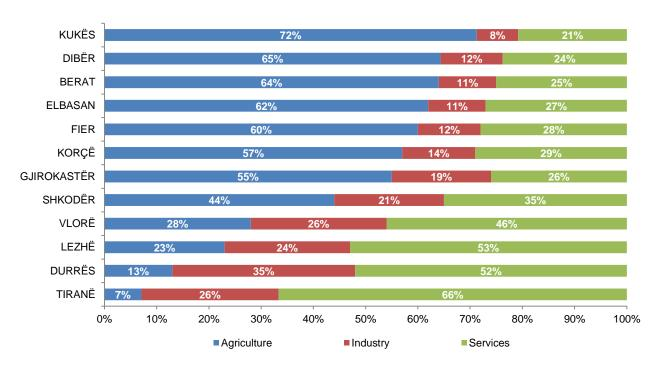


Fig. 4 Employment structure by prefectures and economic sectors, 2020

Source: INSTAT, Labour Force Survey

Wages

In 2020, in Albania, the average monthly gross wage1 per employee is 53,662 ALL. Compared to 2019, the average monthly gross wage per employee has increased by 2.4 %.

¹The gross average monthly wage per employe is calculated based on the data of payrolls declared by economic enterprises to the General Directorate of Taxation

Page 4 Labour Market 2020

The average monthly gross wage is above the average for economic activities such as: Financial and Insurance activities, Information and communication, Public administration and defense; compulsory social security; education; human health and social work activities. While economic activities below the average level are: Wholesale and retail trade; repair of motor vehicles and motorcycles; transport and storage; accommodation and food service activities; and Agriculture, forestry and fishing.

The gender pay gap is 6.6 %. The gender pay gap is higher among employees who are employed in economic enterprises belonging to the group of economic activities: "Mining and quarrying; manufacturing; electricity, gas, steam and air conditioning supply; water supply; sewerage, waste management and remediation activities". For this group-activity, the gender pay gap is 31.9 %.

During 2020, 26.2 % of employees received an average monthly gross wage lower than official minimum wage. For the year 2020, the official minimum wage is 26,000 ALL.



Fig. 5 Distribution of employee contributors by average monthly gross wage intervals, 2020

Source: General Directorate of Taxation, social insurance contributors; INSTAT's calculation

In 2020, the most paid professions are: Lawmakers, senior civil servants and executive directors; Specialists with higher education (professionals); and technicians and specialists in implementation. Whereas, the professions receiving wages below the average level are: Qualified employees of agriculture, forestry and fishing; workers of professional professions; and craftsmen, artisans and related professions.

Page 5 Labour Market 2020

Methodology

Employment rate: Number of employed persons 15-64 years divided by the population 15 to 64 years old.

Official unemployment rate: Number of unemployed persons 15 years old and over divided by the number of persons in the labour force (employed and unemployed) 15 years old and over.

Labour force participation rate: number of persons 15 to 64 years old in the labour force divided by the number of population 15 to 64 years old.

Labour force participation rate and employment rate are calculated for the population 15-64 years old, while unemployment rate is calculated for the economically active population (labour force) 15 years old and over. Employmet rates and labour force participation rates, calculated for the population 15 years old and over, are affected by the inclusion of persons in retirement in denominator, and for this reason are less meaningfull than rates calculated for the population 15-64 years old. Whereas in the calculation of the unemployment rate for the population 15 years old and over, in the denominator we have the economically active population, which include employed persons or persons actively looking and available for a job and as a consequence this indicator is not affected by the population above the retirement age.

Gross average monthly wage is calculated for employees and includes: the basic wage, additional payment for – (a) managerial duties; (b) years at work; (c) difficult working conditions; and (d) other regular additional payments. Personal social security contributions and taxation on income are not deducted from the gross average monthly wage.