Bul. Zhan d'Ark, no. 3 Tirana, 1001 Tel: +355 4 2222 411 Fax: +355 4 2228300



Balance of electric power

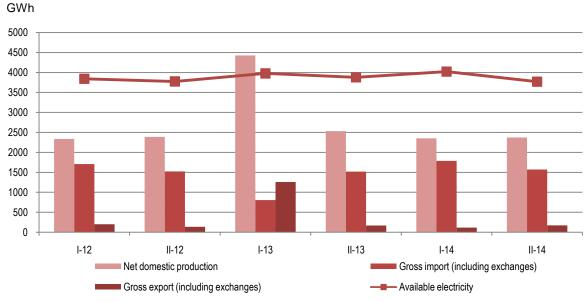
Year 2014

Tirana, on March 23, 2015: Electric power derived from all sources, during 2014 decreased 0.8 percent compared with 2013. The total quantity of net domestic production and electricity exchange was 7,794 GWh.

The domestic production of electric power represents 60.6 percent of the total quantity of available electricity. The total quantity produced during 2014 was 4,726 GWh from 6,959 GWh produced in 2013, which is decreased by 32.1 percent.

Hydropower plants production was the main source of electricity generation. The quantity of electricity produced by them is decreased 32.1 percent compared with 2013. Public hydropower plants production represents 72.1 percent of total domestic production, while production of electricity from independent power producers constitutes 27.9 percent.

Fig. 1 Available electricity, net domestic production, gross import and export



For release 23/03/2015

Tab. 1 Balance of electric power

MWh

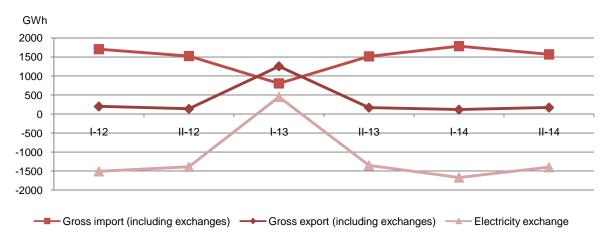
MWh			
	Indicators	2013	2014
A	Available electricity (A=1+2-3)	7,857,033	7,793,736
	1 Net domestic production (1=1.1+1.2+1.3)	6,959,326	4,726,246
1	.1 Thermo	0	0
1	.2 Hydro (1.2=a+b)	6,959,326	4,726,246
	a Net public producers (a=a.1-a.2)	5,811,762	3,408,556
а	.1 Gross public producers	5,839,414	3,429,701
а	.2 Own consumption and losses	27,652	21,145
	b Independent power producers	1,147,564	1,317,690
1	.3 Other producers (other renewable)	0	0
	2 Gross import (including exchanges)	2,322,528	3,355,987
	3 Gross export (including exchanges)	1,424,821	288,497
В	Consumption of electricity (B=1+2)	7,857,033	7,793,736
	1 Electrical losses (1=1.1+1.2)	3,305,622	2,783,182
1	.1 Losses in transmission	209,655	160,942
1	.2 Losses in distribution (1.2=a+b)*	3,095,967	2,622,240
	a Technical losses in distribution	1,086,049	1,459,175
	b Non technical losses in distribution	2,009,918	1,163,065
	2 Consumption of electricity by domestic users (2=2.1+2.2)	4,551,411	5,010,554
2	.1 Households	2,269,335	2,501,800
2	.2 Non households	2,282,076	2,508,754

^{*}Breakdown of technical and non-technical losses are estimations made by operators in the field of electricity

Gross import (including exchanges) increased by 44.5 percent and reached 3,356 GWh from 2,323 GWh in 2013.

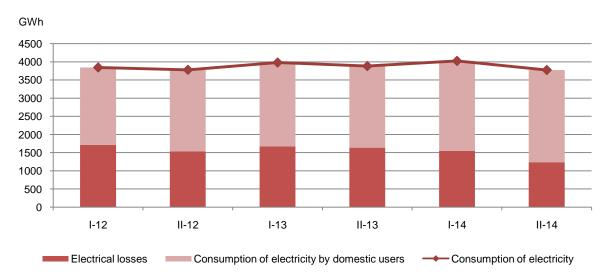
Gross export (including exchanges) reached 288 GWh in 2014 from 1,425 GWh in 2013.

Fig. 2 Electricity exchange



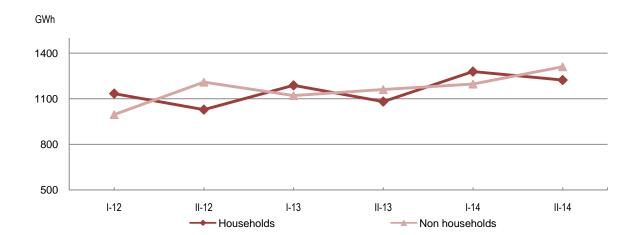
In 2014, **total network losses** decreased 15.8 percent compared with 2013, from 3,306 GWh to 2,783 GWh. They constitute 35.7 percent of the total electricity quantity for final use. **Losses in distribution** represent 94.2 percent of the total losses in the network, which resulted with a decrease of 15.3 percent.

Fig. 3 Consumption of electricity, electrical losses and consumption of electricity by domestic users



The consumption of electricity by domestic users during 2014 increased 10.1 percent compared with previous year and reached 5,011 GWh from 4,551 GWh. The final consumption of electricity consumed by households and non households increased respectively by 10.2 and 9.9 percent compared with previous year.

Fig. 4 Consumption of electricity by domestic users



Methodology

Balance of electric power provides statistical information on domestic production of electricity, electricity exchange, losses in network also the usage of electricity for final consumption in our country. The publication of electric power balance is produced twice per year, based on monthly data collected from administrative sources as:

- KESH a.s., a state joint stock trading company, vertically integrated, which has the leading role
 and is the key producer of electricity in Albania;
- OSHEE a.s., a public company with 100% state-owned shares that carries out the supply and sales of electricity also the operation and management of the distribution network;
- OST a.s., transmission system operator is a public company with 100% state-owned shares that operates in the electricity transmission system from the physical and distribution concepts. OST a.s. provides the necessary transmission capacities for:
 - the supply of uninterrupted electricity for Distribution System substations (OSHEE a.s.)
 and electricity customers directly connected to the transmission network;
 - the transmission of electricity produced from domestic sources;
 - also transits and necessary exchanges with other countries in the region.

Definitions of basic indicators

Available electricity refers to the quantity of electricity generated by domestic production of electricity plus total amount of electricity exchange.

Net domestic production of electricity is equal to the gross electricity production from thermo plants, hydroelectric plants and other producers less the electrical energy absorbed by the generating auxiliaries and the losses in the main generator transformers.

Thermo electricity refers to electricity produced by thermo plants.

Hydro electricity refers to energy of water converted into electricity in hydroelectric plants.

Own consumption and losses is the total plant's consumption in generation process and production losses.

Independent power producers refer to private electricity producers which consist of private plants and concession contracts with the Republic of Albania. These producers are directly related to the transmission system and are licensed by the Energy Regulatory Entity (ERE) and may sell capacity or energy to OST and OSHEE, to cover losses in transmission and distribution system, as well as to other clients.

Other producers refer to electricity production from other energy sources, excluding hydro and thermo electricity.

Electricity exchange refers to the difference between imported and exported electricity, also including transits and necessary exchanges of electricity with other countries in the region.

Consumption of electricity refers to the total quantity of electricity consumed by final users and losses in networks. It is equal to the sum of the following categories: electrical losses and consumption of electricity by domestic users.

Electrical losses refer to losses in transmission network including own consumption in transmission and distribution losses. Technical losses in distribution are estimated by OSHEE a.s. Non technical losses refer to the difference between total losses in distribution and technical losses in distribution.

Consumption of electricity by domestic users refers to the quantity of electricity consumed by final users and is calculated as the sum of the consumption of households and non households.

Households refer to the quantity of household's electricity consumption.

Non households refer to the electricity consumption quantity that are not consumed by households but include the consumption of electricity by industry, transport, agriculture, public services, etc.