Blv. Zhan d'Ark , no. 3 Tirana, 1001 Tel: +355 4 2222 411 Fax: +355 4 2222 411

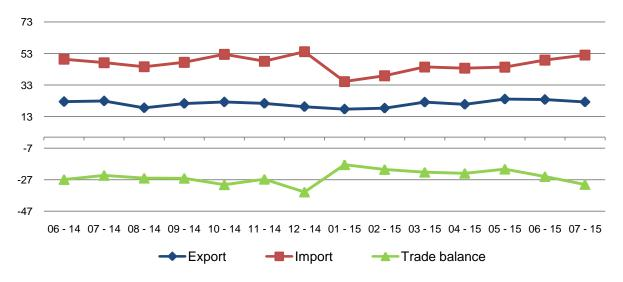


## **Foreign Trade in Goods**

## **July, 2015**

**Tirana, August 28, 2015:** On Jule 2015 the value of exports was 22 billion lekë, decreasing by 2.6 % compared with July 2014 and 7.6 % compared with June 2015. The value of imports in July 2015, was 52 billion lekë, increasing by 10.6 % compared with July 2014 and 6.5 % compared with June 2015. This month the trade deficit is 30 billion lekë signing an decrease by 23.0 % compared with July 2014 and increasing by 20.3 % compared with June 2015.

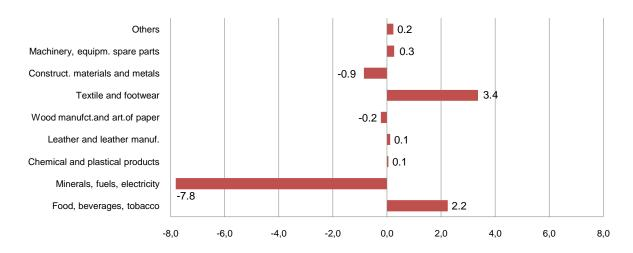
Fig.1 Flow of goods, June 2014–July 2015 (billionALL)



## The influence of the main groups in the annual change in exports:

Annual decrease of exports by 2.6 % this month is influenced by groups: "Minerals, fuels, electricity" contributed with -7.8 percentage point, "Construction materials and metals" contributed with -0.9 percentage point, "Wood manufacture and article of paper" contributed with -0.2 percentage point. In the annual change of exports a positive contribution was given by the groups: "Textile and footwear" contributed with +3.4 percentage point, "Food, beverages, tobacco" contributed with +2.2 percentage point, "Machinery, equipment, spare parts" contributed with +0.3 percentage point.

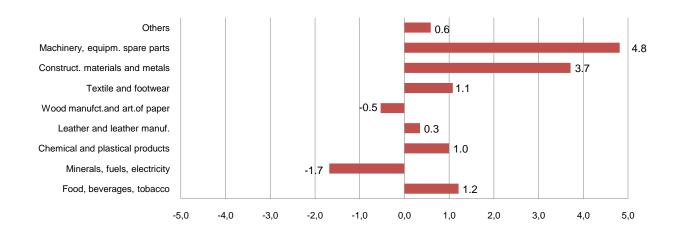
Fig.2 Annual impact of groups in exports



## The influence of the main groups in the annual change in imports:

Annual increase by 10.6 % in July 2015 is influenced by groups: "Machinery, equipment, spare parts" contributed with +4.8 percentage point, "Construction materials and metals" contributed with +3.7 percentage point, "Food, beverages, tobacco" contributed with +1.2 percentage point, "Minerals, fuels, electricity" contributed with -1.7 percentage point, "Wood manufacture and article of paper" contributed with -0.5 percentage point.

Fig.3 Annual impact of groups in imports



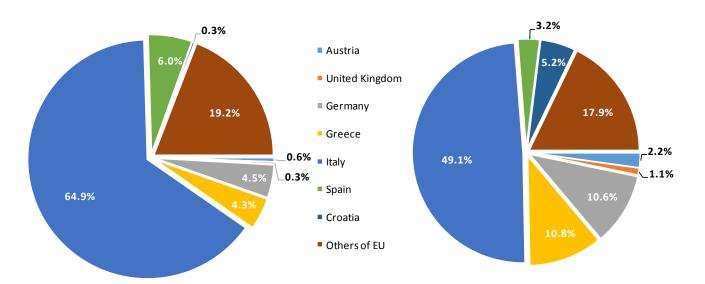
Trade with the EU countries is 69.2 % of total trade. In July 2015, exports to EU countries occuped 80.0 % of total export and imports from EU countries occuped 64.6 % of total import.

The main trade partners remain Italy (37.8 %), Turkey (6.2 %) Greece (5.9 %) and Germany (5.9 %).

In July 2015, countries with which Albania has had the highest increase of exports, compared to July 2014 are: Germany with 54.0 %, Italy with 10.4 % and Kosovo with 2.5 %. While, countries with which has had a decrease of exports are: Spain with 26.8 %, Malta with 26.5 % and Greece with 5.7 %. In July 2015, countries with which Albania has had the highest increase of imports, compared to July 2014 are: Germany with 22.1 %, Turkey with 18.2 % and Italy with 3.6 %. While, countries with which has had a decrease of imports are: USA with 41.2 %, Greece with 13.5 % and China with 3.7 %.

Fig.4 ForeignTrade in Goods by EU countries, July 2015

**Exports** Imports



**Tab. 1 Flow of goods (million ALL)** 

| ears ( | Months  | Exports | Imports  | Trade Balance | Percentage of cover |
|--------|---------|---------|----------|---------------|---------------------|
| 2000   | _       | 37,037  | 157,109  | -120,072      | 23                  |
| 2001   |         | 44,096  | 190,155  | -146,059      | 23                  |
| 2002   |         | 47,490  | 210,368  | -162,877      | 22                  |
| 2003   |         | 54,487  | 225,983  | -171,496      | 24                  |
| 2004   |         | 62,121  | 236,072  | -173,951      | 20                  |
| 2005   |         | 65,818  | 262,191  | -196,373      | 2:                  |
| 2006   |         | 77,405  | 299,147  | -221,742      | 2                   |
| 2007   |         | 97,171  | 376,194  | -279,023      | 2                   |
| 2008   |         | 112,572 | 439,894  | -327,322      |                     |
| 2009   |         | 104,515 | 428,839  | -324,324      | 2                   |
| 2010   |         | 161,548 | 477,768  | -316,220      | 3                   |
| 2011   |         | 196,897 | 544,004  | -347,108      | 3                   |
| 2012   |         | 213,030 | 528,490  | -315,460      | 4                   |
| 2013   |         | 246,391 | 517,378  | -270,987      |                     |
| 2014   |         | 255,759 | 552.,279 | -296,520      |                     |
|        |         | 200,700 | 302.,219 | -230,320      |                     |
| 2013   | 01 - 13 | 18,128  | 34,159   | -16,031       | 5                   |
|        | 02 - 13 | 15,876  | 33,351   | -17,475       | 4                   |
|        | 03 - 13 | 19,301  | 38,229   | -18,928       | Ę                   |
|        | 04 - 13 | 20,600  | 41,499   | -20,899       | 4                   |
|        | 05 - 13 | 23,201  | 45,130   | -21,929       | Ę                   |
|        | 06 - 13 | 20,761  | 41,500   | -20,739       | 5                   |
|        | 07 - 13 | 24,288  | 48,385   | -24,097       | 5                   |
|        | 08 - 13 | 18,155  | 42,402   | -24,247       |                     |
|        | 09 - 13 | 21,360  | 42,121   | -20,761       |                     |
|        | 10 - 13 | 22,301  | 46,679   | -24,378       | 4                   |
|        | 11 - 13 | 21,008  | 44,876   | -23,868       |                     |
|        | 12 - 13 | 21,411  | 59,045   | -37,634       | 3                   |
| 2014   | 01 - 14 | 17,869  | 34,922   | -17,053       |                     |
|        | 02 - 14 | 20,304  | 39,193   | -18,890       | 5                   |
|        | 03 - 14 | 21,302  | 42,478   | -21,176       |                     |
|        | 04 - 14 | 22,720  | 44,308   | -21,588       | 5                   |
|        | 05 - 14 | 25,317  | 48,241   | -22,924       | 5                   |
|        | 06 - 14 | 22,490  | 49,351   | -26,860       | 4                   |
|        | 07 - 14 | 22,911  | 47,158   | -24,247       | 4                   |
|        | 08 - 14 | 18,582  | 44,601   | -26,019       | 4                   |
|        | 09 - 14 | 21,324  | 47,402   | -26,078       | 4                   |
|        | 10 - 14 | 22,269  | 52,436   | -30,167       | 4                   |
|        | 11 - 14 | 21,380  | 48,080   | -26,700       | 4                   |
|        | 12 - 14 | 19,290  | 54,108   | -34,818       | 3                   |
| 2015   | 01 - 15 | 17,763  | 35,245   | -17,482       | 5                   |
|        | 02 - 15 | 18,392  | 38,889   | -20,497       | 4                   |
|        | 03 - 15 | 22,179  | 44,437   | -22,258       | 4                   |
|        | 04 - 15 | 20,783  | 43,696   | -22,913       | 4                   |
|        | 05 - 15 | 24,098  | 44,377   | -20,279       | 5                   |
|        | 06 - 15 | 24,158  | 48,951   | -24,793       | 4                   |
|        | 07 - 15 | 22,316  | 52,134   | -29,818       |                     |

Tab.2 Foreign trade in goods by partner countries (million ALL)

|                | Exports |         |               |               |         | Imports |               |               |  |
|----------------|---------|---------|---------------|---------------|---------|---------|---------------|---------------|--|
|                | July-14 | July-15 | Jan-July 2014 | Jan-July 2015 | July-14 | July-15 | Jan-July 2014 | Jan-July 2015 |  |
| EU countries   | 17,529  | 17,851  | 120,533       | 108,569       | 30,589  | 33,694  | 184,897       | 192,166       |  |
| Austria        | 165     | 105     | 944           | 2,201         | 436     | 743     | 3,572         | 3,737         |  |
| United Kingdom | 16      | 55      | 116           | 331           | 441     | 354     | 2,904         | 2,615         |  |
| Germany        | 518     | 798     | 3,486         | 4,335         | 2,933   | 3,581   | 18,072        | 20,241        |  |
| Greece         | 817     | 771     | 5,323         | 5,528         | 4,212   | 3,643   | 29,863        | 25,823        |  |
| Italy          | 10,483  | 11,578  | 81,189        | 72,343        | 15,96   | 16,532  | 90,34         | 95,501        |  |
| Spain          | 1,454   | 1,064   | 10,604        | 7,205         | 684     | 1,08    | 4,684         | 4,815         |  |
| Croatia        | 21      | 59      | 186           | 279           | 901     | 1,737   | 3,839         | 4,075         |  |
| Others of EU   | 4,055   | 3,422   | 18,686        | 16,347        | 5,023   | 6,023   | 31,623        | 35,359        |  |
| China          | 1,306   | 387     | 6,218         | 4,219         | 3,7     | 3,562   | 20,931        | 25,29         |  |
| Kosovo         | 1,69    | 1,733   | 9,313         | 13,689        | 573     | 553     | 3,314         | 3,339         |  |
| Macedonia      | 462     | 616     | 2,78          | 3,89          | 693     | 750     | 4,464         | 4,612         |  |
| Russia         | -       | -       | 9             | 25            | 980     | 994     | 6,638         | 5,84          |  |
| USA            | 74      | 131     | 682           | 1,588         | 1,459   | 858     | 9,418         | 5,885         |  |
| Turkey         | 806     | 747     | 6,059         | 6,085         | 3,276   | 3,87    | 21,796        | 23,261        |  |
| Ukraine        | -       | 5       | 16            | 78            | 125     | 468     | 2,242         | 2,117         |  |
| Switzerland    | 59      | 48      | 1,068         | 1,97          | 696     | 527     | 10,686        | 4,52          |  |
| Others         | 985     | 797     | 6,235         | 9,577         | 5,067   | 6,857   | 41,266        | 40,698        |  |
| Total          | 22,911  | 22,316  | 152,913       | 149,69        | 47,158  | 52,134  | 305,652       | 307,728       |  |

Tab. 3 Foreign trade by group of goods (million ALL)

| Crown of mondo                  | Exports |         |               | Imports       |         |         |               |               |
|---------------------------------|---------|---------|---------------|---------------|---------|---------|---------------|---------------|
| Group of goods                  | July-14 | July-15 | Jan-July 2014 | Jan-July 2015 | July-14 | July-15 | Jan-July 2014 | Jan-July 2015 |
| Total                           | 22,911  | 22,316  | 152,913       | 149,69        | 47,158  | 52,134  | 305,652       | 307,728       |
| Food, beverages, tobacco        | 1,319   | 1,834   | 8,519         | 11,126        | 8,509   | 9,08    | 51,777        | 54,787        |
| Minerals, fuels, electricity    | 7,258   | 5,469   | 54,361        | 42,711        | 6,181   | 5,389   | 51,149        | 33,281        |
| Chemical and plastical products | 310     | 321     | 1,983         | 2,376         | 6,721   | 7,194   | 41,727        | 44,419        |
| Leather and leather manuf.      | 284     | 312     | 1,846         | 1,75          | 1,49    | 1,655   | 8,799         | 9,628         |
| Wood manufct.and art. of paper  | 767     | 716     | 5,129         | 4,756         | 2,237   | 1,987   | 12,737        | 12,085        |
| Textile and footwear            | 8,398   | 9,17    | 51,738        | 52,903        | 5,77    | 6,28    | 36,569        | 38,694        |
| Construct. materials and metals | 3,223   | 3,028   | 21,601        | 23,163        | 5,665   | 7,417   | 38,219        | 39,737        |
| Machinery, equipm. spare parts  | 772     | 833     | 4,892         | 7,222         | 8,963   | 11,233  | 54,551        | 63,623        |
| Others                          | 579     | 633     | 2,845         | 3,683         | 1,622   | 1,9     | 10,124        | 11,473        |

Tab. 4 Exports of group of goods and main partners, January - July 2015 (million ALL)

| Group of goods                  | Italy  | Kosovo | Spain | Turkey | Others |
|---------------------------------|--------|--------|-------|--------|--------|
| Total                           | 72,343 | 13,689 | 7,205 | 6,085  | 50,369 |
| Food, beverages, tobacco        | 3,308  | 1,424  | 350   | 179    | 5,866  |
| Minerals, fuels, electricity    | 6,317  | 6,487  | 5,835 | 1,261  | 22,812 |
| Chemical and plastical products | 732    | 681    | 1     | 115    | 847    |
| Leather and leather manuf.      | 1,523  | 0      | 10    | 75     | 143    |
| Wood manufct.and art. of paper  | 3,703  | 165    | 3     | 67     | 818    |
| Textile and footwear            | 43,439 | 47     | 717   | 85     | 8,616  |
| Construct. materials and metals | 8,068  | 3,915  | 285   | 4,188  | 6,706  |
| Machinery, equipm. spare parts  | 3,637  | 282    | 4     | 48     | 3,252  |
| Others                          | 1,617  | 689    | 1     | 67     | 1,309  |

Tab. 5 Imports of group of goods and main partners, January – July 2015 (million ALL)

| Group of goods                  | Italy  | Greece | China  | Turkey | Others  |
|---------------------------------|--------|--------|--------|--------|---------|
| Total                           | 95,501 | 25,823 | 25,290 | 23,261 | 137,852 |
| Food, beverages, tobacco        | 9,993  | 7,671  | 313    | 2,586  | 34,225  |
| Minerals, fuels, electricity    | 14,627 | 4,686  | 34     | 390    | 13,543  |
| Chemical and plastical products | 8,591  | 4,168  | 2,250  | 3,383  | 26,027  |
| Leather and leather manuf.      | 7,597  | 50     | 422    | 165    | 1,394   |
| Wood manufct.and art. of paper  | 4,249  | 1,313  | 438    | 1,339  | 4,745   |
| Textile and footwear            | 20,665 | 1,753  | 4,352  | 6,635  | 5,290   |
| Construct. materials and metals | 11,105 | 3,756  | 4,920  | 4,090  | 15,865  |
| Machinery, equipm. spare parts  | 15,684 | 1,614  | 10,378 | 3,623  | 32,324  |
| Others                          | 2,989  | 812    | 2,183  | 1,051  | 4,438   |

**DEFINITIONS** 

Exports are goods destined to a third country, placed under customs export or outward processing

arrangements or re-exported following inward processing.

The FOB (free on board) value of exports of goods is the value of the goods at the exporter's customs

frontier.

Imports are goods arrived from a third country and are directly placed, or are left in warehouse, under

customs procedure of release for free circulation, inward processing or processing under customs

control.

The cost, insurance and freight (CIF) price is the price of a good delivered at the frontier of the importing

country, or the price of a service delivered to a resident, before the payment of any import duties or other

taxes on imports or trade and transport margins within the country.

Combined Nomenclature (CN) is a goods nomenclature used by international trade in goods statistics

and for customs tariffs.

Member State of European Union Belgium, Germany, France, Italy, Luxembourg, Netherlands, United

Kingdom, Denmark, Ireland, Greece, Spain, Portugal, Austria, Finland, Sweden, Cyprus, Czech

Republic, Estonia, Hungary, Latvia, Lithuania, Malta, Poland, Slovakia, Slovenia, Bulgaria, Romania,

Croatia.

**Explanation of Symbols** 

0 value less than half of unit of measure

- no value

÷ up to