


# CONSUMER PRICE INDEX



August 2013

### CONSUMER PRICE INDEX August 2013

**C**onsumer Price Index (CPI), in August 2013, resulted 113.7 percent against December 2007 (December 07=100), signing a decrease of 0.1 percent against the previous month.

The annual rate in August is 1.2 percent. A year before the annual rate was 2.8 percent.

**C**ompare with previous month:

The index of "Food and non-alcoholic beverage" signed a decrease by 0.4 percent. The highest decrease by 2.8 percent it was notice in the "fruits" subgroups. Here can be mentioned the decrease prices of plum by 27.0 percent, apples by 15.6 percent, grapes by 13.7 percent, melon by 11.6, water melon by 4.6 percent, etc. The price of "vegetables include potatoes" subgroup signed an increase by 0.6 percent, where can be mentioned increase prices of cucumber by 25.3 percent, fresh bean by 18.9 percent, pepper by 12.1 percent, tomatoes by 10.5 percent, as well as decrease prices of potatoes by 16.3 percent, carrots by 8.2 percent, dried onion by 7.9 percent, etc. Prices are decrease and in some other subgroup of this group, where can be mentioned decreases in the subgroups "sugar and dessert" by 0.7 percent, "oil and feat" by 0.4 percent, "coffee, tea and cacao" by 0.5 percent, "meat" by 0.3 percent, etc.

The index of "Clothing and footwear "group, signed a decrease by 0.2 percent.

The index of "Alcoholic drinks and tobacco", signed a decrease by 0.2 percent, which is results of decrease prices of tobacco and alcoholic drinks.

The index of "Medical care" signed a decrease by 0.4 percent, where can be mentioned decrease prices of medicaments by 0.5 percent and hospital services by 0.3 percent.

The index of "Transport" group signed an increase by 0.5 percent. Within this group prices of diesel signed an increase by 0.8 percent and prices of petrol an increase by 0.3 percent.

The index of "Goods and different service" group signed a decrease by 0.4 percent, which is mainly results of decrease of car insurance.

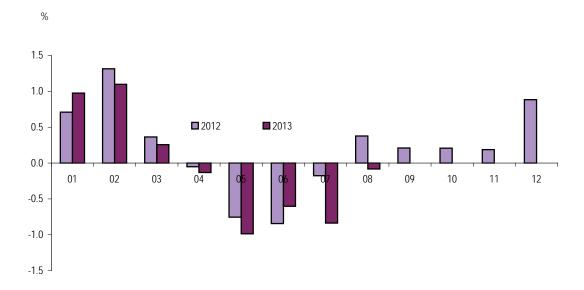
In the other groups changes various from + 0.1 to + 0.6 percent.

### Impact of main groups

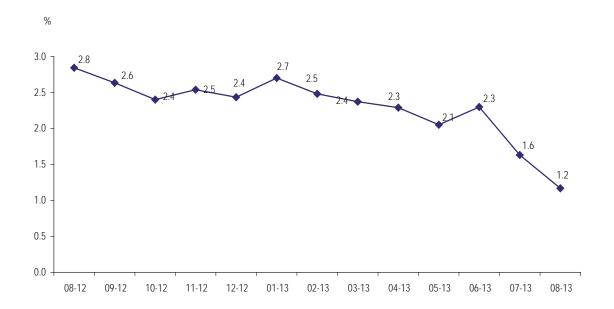
		Impact	in:*
Codo	Grupet	Monthly	Yearly
		changes	changes
000000	Total of all items	-0.1	1.2
01.	Food, and non-alcoholic beverages	-0.15	1.10
02.	Alcoholic beverages and tobacco	-0.01	0.14
03.	Clothing and footwear	-0.01	-0.19
04.	Rent, water, fuel and power	0.01	-0.08
05.	Furniture household goods and maintenance	0.01	0.05
06.	Medical care	-0.01	-0.05
07.	Transportation	0.03	0.02
08.	Communication	0.00	0.03
09.	Recreation and culture	0.01	0.02
10.	Education service	0.00	0.03
11.	Hotels, coffee-houses and restaurants	0.02	0.11
12.	Goods and different services	0.02	-0.10

<sup>\*</sup>Sum of total impact it was not necessary to be equal with sum of 12 main groups, because of raunding...

# Monthly changes of CPI 2012-2013



# Yearly changes of CPI 2012 - 2013



## **Consumer Price Index(CPI)**

01.       Food, and non-alcoholic beverages       39.3       117.4       1         01.1.       Food       37.2       117.8       1         01.1.1.       Bread and cereals       6.0       126.7       1         01.1.2.       Meat       8.9       117.6       1         01.1.3.       Fish       1.4       117.7       1         01.1.4.       Milk, cheese, and eggs       6.4       115.1       1         01.1.5.       Oils and fats       2.9       114.8       1         01.1.6.       Fruits       3.5       144.9       1         01.1.7.       Vegetables included potatoes       5.5       91.8       1         01.1.8.       Sugar jam honey, syrup, chocolates and sweets       2.2       129.5       1         01.1.9.       N.e.c. Food       0.5       112.9       1         01.2.       Non-acoholic beverages       2.1       110.1       1         01.2.       Non-acoholic beverages       1.4       108.5       1         01.2.       Mineral water beverages and soft beverages       1.4       108.5       1         02.       Alcoholic beverages       1.8       112.8       1         02.	12.7         112.9           18.0         118.3           18.4         118.6           26.8         127.0           17.7         119.2           19.7         122.0           16.4         117.1           16.2         117.1           46.2         147.3           92.5         88.6           29.5         129.2           12.9         113.2           10.0         111.5           13.1         117.9           08.4         108.3           26.4         128.3           12.5         114.1           40.0         142.1           88.4         88.8           90.7         91.4           86.4         86.3           88.8         89.3           97.8         101.3           20.7         20.2           21.3         22.2           22.3         23.2           23.4         24.2           24.2         24.2           25.2         24.2           26.3         24.2           27.2         24.2           28.3         24.2
01.1.       Food       37.2       117.8       1         01.1.1.       Bread and cereals       6.0       126.7       1         01.1.2.       Meat       8.9       117.6       1         01.1.3.       Fish       1.4       117.7       1         01.1.4.       Milk, cheese, and eggs       6.4       115.1       1         01.1.5.       Oils and fats       2.9       114.8       1         01.1.6.       Fruits       3.5       144.9       1         01.1.7.       Vegetables included potatoes       5.5       91.8       91.8         01.1.8.       Sugar, jam honey, syrup, chocolates and sweets       2.2       129.5       1         01.1.8.       Sugar, jam honey, syrup, chocolates and sweets       2.2       129.5       1         01.1.9.       N.e.c. Food       0.5       112.9       1         01.1.9.       N.e.c. Food       0.5       112.9       1         01.2.       Non-acoholic beverages       2.1       110.1       1         01.2.       Monead water beverages and soft beverages       1.4       108.5       1         02.       Alcoholic beverages       1.8       112.8       1         02.	18.4     118.6       26.8     127.0       17.7     119.2       19.7     122.0       16.4     117.1       16.2     117.1       46.2     147.3       92.5     88.6       29.5     129.2       12.9     113.2       10.0     111.5       13.1     117.9       08.4     108.3       26.4     128.3       12.5     114.1       40.0     142.1       88.4     88.8       90.7     91.4       86.4     86.3       88.8     89.3       97.8     101.3
01.1.1.       Bread and cereals       6.0       126.7       1         01.1.2.       Meat       8.9       117.6       1         01.1.3.       Fish       1.4       117.7       1         01.1.4.       Milk, cheese, and eggs       6.4       115.1       1         01.1.5.       Oils and fats       2.9       114.8       1         01.1.6.       Fruits       3.5       144.9       1         01.1.7.       Vegetables included potatoes       5.5       91.8       1         01.1.8.       Sugar, jam honey, syrup, chocolates and sweets       2.2       129.5       1         01.1.9.       N.e.c. Food       0.5       112.9       1         01.2.       Non-acoholic beverages       2.1       110.1       1         01.2.       Non-acoholic beverages       2.1       110.1       1         01.2.1.       Coffee, tea and cacao       0.7       113.2       1         01.2.2.       Mineral water beverages and toft beverages       1.4       108.5       1         02.       Alcoholic beverages       1.8       112.8       1         02.1.       Alcoholic beverages       1.8       135.8       1         03.1.	26.8       127.0         17.7       119.2         19.7       122.0         16.4       117.1         16.2       117.1         46.2       147.3         92.5       88.6         29.5       129.2         12.9       113.2         10.0       111.5         13.1       117.9         08.4       108.3         26.4       128.3         12.5       114.1         40.0       142.1         88.4       88.8         90.7       91.4         86.4       86.3         88.8       89.3         97.8       101.3
01.1.2.       Meat       8.9       117.6       1         01.1.3.       Fish       1.4       117.7       1         01.1.4.       Milk, cheese, and eggs       6.4       115.1       1         01.1.5.       Oils and fats       2.9       114.8       1         01.1.6.       Fruits       3.5       144.9       1         01.1.7.       Vegetables included potatoes       5.5       91.8       1         01.1.7.       Vegetables included potatoes       5.5       91.8       1         01.1.7.       Vegetables included potatoes       5.5       91.8       1         01.1.8.       Sugar jam honey, syrup, chocolates and sweets       2.2       129.5       1         01.1.9.       N.e.c. Food       0.5       112.9       1         01.2.       Non-acoholic beverages       2.1       110.1       1         01.2.       Mineral water beverages and soft beverages       1.4       108.5       1         02.       Alcoholic beverages       1.4       108.5       1         02.1.       Alcoholic beverages       1.8       112.8       1         03.2.       Tobacco       1.8       135.8       1         03.1. </td <td>17.7     119.2       19.7     122.0       16.4     117.1       16.2     117.1       46.2     147.3       92.5     88.6       29.5     129.2       12.9     113.2       10.0     111.5       13.1     117.9       08.4     108.3       26.4     128.3       12.5     114.1       40.0     142.1       88.4     88.8       90.7     91.4       86.4     86.3       88.8     89.3       97.8     101.3</td>	17.7     119.2       19.7     122.0       16.4     117.1       16.2     117.1       46.2     147.3       92.5     88.6       29.5     129.2       12.9     113.2       10.0     111.5       13.1     117.9       08.4     108.3       26.4     128.3       12.5     114.1       40.0     142.1       88.4     88.8       90.7     91.4       86.4     86.3       88.8     89.3       97.8     101.3
01.1.3.       Fish       1.4       117.7       1         01.1.4.       Milk, cheese, and eggs       6.4       115.1       1         01.1.5.       Oils and fats       2.9       114.8       1         01.1.6.       Fruits       3.5       144.9       1         01.1.7.       Vegetables included potatoes       5.5       91.8       1         01.1.8.       Sugar jam honey, syrup, chocolates and sweets       2.2       129.5       1         01.1.9.       N.e.c. Food       0.5       112.9       1         01.2.       Non-acoholic beverages       2.1       110.1       1         01.2.       Non-acoholic beverages and cacao       0.7       113.2       1         01.2.       Mineral water beverages and soft beverages       1.4       108.5       1         02.       Alcoholic beverages       1.4       108.5       1         02.1.       Alcoholic beverages       1.8       112.8       1         02.2.       Tobacco       3.6       124.4       1         03.1.       Clothing and footwear       5.1       88.2         03.1.       Clothing       3.7       90.4         03.1.2.1       Men's clothing	19.7     122.0       16.4     117.1       16.2     117.1       46.2     147.3       92.5     88.6       29.5     129.2       12.9     113.2       10.0     111.5       13.1     117.9       08.4     108.3       26.4     128.3       12.5     114.1       40.0     142.1       88.4     88.8       90.7     91.4       86.4     86.3       88.8     89.3       97.8     101.3
01.1.4.       Milk, cheese, and eggs       6.4       115.1       1         01.1.5.       Oils and fats       2.9       114.8       1         01.1.6.       Fruits       3.5       144.9       1         01.1.7.       Vegetables included potatoes       5.5       91.8       91.8         01.1.8.       Sugar ,jam honey, syrup, chocolates and sweets       2.2       129.5       1         01.1.9.       N.e.c. Food       0.5       112.9       1         01.2.1.       Non-acoholic beverages       2.1       110.1       1         01.2.1.       Coffee, tea and cacao       0.7       113.2       1         01.2.2.       Mineral water beverages and soft beverages       1.4       108.5       1         02.       Alcoholic beverages and tobacco       3.6       124.4       1         02.1.       Alcoholic beverages       1.8       112.8       1         03.1.       Clothing and footwear       5.1       88.2         03.1.       Clothing and footwear       5.1       88.2         03.1.2.       Women's clothing       1.1       89.5         03.1.2.2.       Women's clothing       0.7       96.7         03.2.       Footwear <td>16.4     117.1       16.2     117.1       46.2     147.3       92.5     88.6       29.5     129.2       12.9     113.2       10.0     111.5       13.1     117.9       08.4     108.3       26.4     128.3       12.5     114.1       40.0     142.1       88.4     88.8       90.7     91.4       86.4     86.3       88.8     89.3       97.8     101.3</td>	16.4     117.1       16.2     117.1       46.2     147.3       92.5     88.6       29.5     129.2       12.9     113.2       10.0     111.5       13.1     117.9       08.4     108.3       26.4     128.3       12.5     114.1       40.0     142.1       88.4     88.8       90.7     91.4       86.4     86.3       88.8     89.3       97.8     101.3
01.1.5.       Oils and fats       2.9       114.8       1         01.1.6.       Fruits       3.5       144.9       1         01.1.7.       Vegetables included potatoes       5.5       91.8       91.8         01.1.8.       Sugar, jam honey, syrup, chocolates and sweets       2.2       129.5       1         01.1.9.       N.e.c. Food       0.5       112.9       1         01.2.       Non-acoholic beverages       2.1       110.1       1         01.2.1.       Coffee, tea and cacao       0.7       113.2       1         01.2.2.       Mineral water beverages and soft beverages       1.4       108.5       1         02.       Alcoholic beverages and tobacco       3.6       124.4       1         02.1.       Alcoholic beverages       1.8       112.8       1         02.2.       Tobacco       1.8       135.8       1         03.       Clothing and footwear       5.1       88.2         03.1.       Clothing       3.7       90.4         03.1.2.1.       Men's clothing       1.4       85.7         03.1.2.2.       Women's clothing       0.7       96.7         03.2.1.1.       Men's footwear       1.5	16.2     117.1       46.2     147.3       92.5     88.6       29.5     129.2       12.9     113.2       10.0     111.5       13.1     117.9       08.4     108.3       26.4     128.3       12.5     114.1       40.0     142.1       88.4     88.8       90.7     91.4       86.4     86.3       88.8     89.3       97.8     101.3
01.1.6.       Fruits       3.5       144.9       1         01.1.7.       Vegetables included potatoes       5.5       91.8         01.1.8.       Sugar ,jam honey, syrup, chocolates and sweets       2.2       129.5       1         01.1.9.       N.e.c. Food       0.5       112.9       1         01.2.       Non-acoholic beverages       2.1       110.1       1         01.2.1.       Coffee, tea and cacao       0.7       113.2       1         01.2.2.       Mineral water beverages and soft beverages       1.4       108.5       1         02.       Alcoholic beverages and tobacco       3.6       124.4       1         02.1.       Alcoholic beverages       1.8       112.8       1         02.2.       Tobacco       1.8       135.8       1         03.       Clothing and footwear       5.1       88.2         03.1.2.1       Men's clothing       3.7       90.4         03.1.2.2.       Women's clothing       1.1       89.5         03.1.2.3.       Children's clothing       0.7       96.7         03.2.       Footwear       1.5       82.6         03.2.1.1.       Men's footwear       0.6       80.2	46.2     147.3       92.5     88.6       29.5     129.2       12.9     113.2       10.0     111.5       13.1     117.9       08.4     108.3       26.4     128.3       12.5     114.1       40.0     142.1       88.4     88.8       90.7     91.4       86.4     86.3       88.8     89.3       97.8     101.3
01.1.7.       Vegetables included potatoes       5.5       91.8         01.1.8.       Sugar ,jam honey, syrup, chocolates and sweets       2.2       129.5       1         01.1.9.       N.e.c. Food       0.5       112.9       1         01.2.       Non-acoholic beverages       2.1       110.1       1         01.2.1.       Coffee, tea and cacao       0.7       113.2       1         01.2.2.       Mineral water beverages and soft beverages       1.4       108.5       1         02.       Alcoholic beverages and tobacco       3.6       124.4       1         02.1.       Alcoholic beverages       1.8       112.8       1         02.2.       Tobacco       1.8       135.8       1         03.       Clothing and footwear       5.1       88.2         03.1.2.1       Men's clothing       3.7       90.4         03.1.2.2.       Women's clothing       1.1       89.5         03.1.2.3.       Children's clothing       0.7       96.7         03.2.       Footwear       1.5       82.6         03.2.1.1.       Men's footwear       0.6       80.2         03.2.1.2.       Women's footwear       0.4       73.4	92.5     88.6       29.5     129.2       12.9     113.2       10.0     111.5       13.1     117.9       08.4     108.3       26.4     128.3       12.5     114.1       40.0     142.1       88.4     88.8       90.7     91.4       86.4     86.3       88.8     89.3       97.8     101.3
01.1.8.       Sugar jam honey, syrup, chocolates and sweets       2.2       129.5       1.         01.1.9.       N.e.c. Food       0.5       112.9       1         01.2.       Non-acoholic beverages       2.1       110.1       1         01.2.1.       Coffee, tea and cacao       0.7       113.2       1         01.2.2.       Mineral water beverages and soft beverages       1.4       108.5       1         02.       Alcoholic beverages and tobacco       3.6       124.4       1         02.1.       Alcoholic beverages       1.8       112.8       1         02.2.       Tobacco       1.8       135.8       1         03.       Clothing and footwear       5.1       88.2         03.1.       Clothing       3.7       90.4         03.1.2.1       Men's clothing       1.4       85.7         03.1.2.2.       Women's clothing       1.1       89.5         03.2.       Footwear       1.5       82.6         03.2.1.1.       Men's footwear       0.6       80.2         03.2.1.2.       Women's footwear       0.4       73.4         03.2.1.3.       Children's footwear       0.4       73.4         03.2.1.3. <td>29.5     129.2       12.9     113.2       10.0     111.5       13.1     117.9       08.4     108.3       26.4     128.3       12.5     114.1       40.0     142.1       88.4     88.8       90.7     91.4       86.4     86.3       88.8     89.3       97.8     101.3</td>	29.5     129.2       12.9     113.2       10.0     111.5       13.1     117.9       08.4     108.3       26.4     128.3       12.5     114.1       40.0     142.1       88.4     88.8       90.7     91.4       86.4     86.3       88.8     89.3       97.8     101.3
01.2.       Non-acoholic beverages       2.1       110.1       1         01.2.1.       Coffee, tea and cacao       0.7       113.2       1         01.2.2.       Mineral water beverages and soft beverages       1.4       108.5       1         02.       Alcoholic beverages and tobacco       3.6       124.4       1         02.1.       Alcoholic beverages       1.8       112.8       1         02.2.       Tobacco       1.8       135.8       1         03.       Clothing and footwear       5.1       88.2       1         03.1.       Clothing       3.7       90.4       90.4         03.1.2.1       Men's clothing       1.4       85.7       85.7         03.1.2.2.       Women's clothing       1.1       89.5         03.1.2.3.       Children's clothing       0.7       96.7         03.2.       Footwear       1.5       82.6         03.2.1.1.       Men's footwear       0.6       80.2         03.2.1.2.       Women's footwear       0.4       73.4         03.2.1.3.       Children's footwear       0.3       90.4	10.0     111.5       13.1     117.9       08.4     108.3       26.4     128.3       12.5     114.1       40.0     142.1       88.4     88.8       90.7     91.4       86.4     86.3       88.8     89.3       97.8     101.3
01.2.1.       Coffee, tea and cacao       0.7       113.2       1         01.2.2.       Mineral water beverages and soft beverages       1.4       108.5       1         02.       Alcoholic beverages and tobacco       3.6       124.4       1         02.1.       Alcoholic beverages       1.8       112.8       1         02.2.       Tobacco       1.8       135.8       1         03.       Clothing and footwear       5.1       88.2       1         03.1.       Clothing       3.7       90.4       90.4         03.1.2.1       Men's clothing       1.4       85.7       90.4         03.1.2.2.       Women's clothing       1.1       89.5         03.1.2.3.       Children's clothing       0.7       96.7         03.2.       Footwear       1.5       82.6         03.2.1.1.       Men's footwear       0.6       80.2         03.2.1.2.       Women's footwear       0.4       73.4         03.2.1.3.       Children's footwear       0.3       90.4	13.1     117.9       08.4     108.3       26.4     128.3       12.5     114.1       40.0     142.1       88.4     88.8       90.7     91.4       86.4     86.3       88.8     89.3       97.8     101.3
01.2.2.       Mineral water beverages and soft beverages       1.4       108.5       108.	08.4 108.3 26.4 128.3 12.5 114.1 40.0 142.1 88.4 88.8 90.7 91.4 86.4 86.3 88.8 89.3 97.8 101.3
02.       Alcoholic beverages and tobacco       3.6       124.4       1         02.1.       Alcoholic beverages       1.8       112.8       1         02.2.       Tobacco       1.8       135.8       1         03.       Clothing and footwear       5.1       88.2       88.2         03.1.       Clothing       3.7       90.4       90.4         03.1.2.1       Men's clothing       1.4       85.7       90.3       90.4         03.1.2.2.       Women's clothing       1.1       89.5       90.7       96.7	26.4     128.3       12.5     114.1       40.0     142.1       88.4     88.8       90.7     91.4       86.4     86.3       88.8     89.3       97.8     101.3
02.1.       Alcoholic beverages       1.8       112.8       1         02.2.       Tobacco       1.8       135.8       1         03.       Clothing and footwear       5.1       88.2         03.1.       Clothing       3.7       90.4         03.1.2.1       Men's clothing       1.4       85.7         03.1.2.2.       Women's clothing       1.1       89.5         03.1.2.3.       Children's clothing       0.7       96.7         03.2.       Footwear       1.5       82.6         03.2.1.1.       Men's footwear       0.6       80.2         03.2.1.2.       Women's footwear       0.4       73.4         03.2.1.3.       Children's footwear       0.3       90.4	12.5     114.1       40.0     142.1       88.4     88.8       90.7     91.4       86.4     86.3       88.8     89.3       97.8     101.3
02.2.       Tobacco       1.8       135.8       1         03.       Clothing and footwear       5.1       88.2         03.1.       Clothing       3.7       90.4         03.1.2.1       Men's clothing       1.4       85.7         03.1.2.2.       Women's clothing       1.1       89.5         03.1.2.3.       Children's clothing       0.7       96.7         03.2.       Footwear       1.5       82.6         03.2.1.1.       Men's footwear       0.6       80.2         03.2.1.2.       Women's footwear       0.4       73.4         03.2.1.3.       Children's footwear       0.3       90.4	40.0       142.1         88.4       88.8         90.7       91.4         86.4       86.3         88.8       89.3         97.8       101.3
03.       Clothing and footwear       5.1       88.2         03.1.       Clothing       3.7       90.4         03.1.2.1       Men's clothing       1.4       85.7         03.1.2.2.       Women's clothing       1.1       89.5         03.1.2.3.       Children's clothing       0.7       96.7         03.2.       Footwear       1.5       82.6         03.2.1.1.       Men's footwear       0.6       80.2         03.2.1.2.       Women's footwear       0.4       73.4         03.2.1.3.       Children's footwear       0.3       90.4	88.4       88.8         90.7       91.4         86.4       86.3         88.8       89.3         97.8       101.3
03.1.       Clothing       3.7       90.4         03.1.2.1       Men's clothing       1.4       85.7         03.1.2.2.       Women's clothing       1.1       89.5         03.1.2.3.       Children's clothing       0.7       96.7         03.2.       Footwear       1.5       82.6         03.2.1.1.       Men's footwear       0.6       80.2         03.2.1.2.       Women's footwear       0.4       73.4         03.2.1.3.       Children's footwear       0.3       90.4	90.7 91.4 86.4 86.3 88.8 89.3 97.8 101.3
03.1.2.1       Men's clothing       1.4       85.7         03.1.2.2.       Women's clothing       1.1       89.5         03.1.2.3.       Children's clothing       0.7       96.7         03.2.       Footwear       1.5       82.6         03.2.1.1.       Men's footwear       0.6       80.2         03.2.1.2.       Women's footwear       0.4       73.4         03.2.1.3.       Children's footwear       0.3       90.4	86.4 86.3 88.8 89.3 97.8 101.3
03.1.2.2.       Women's clothing       1.1       89.5         03.1.2.3.       Children's clothing       0.7       96.7         03.2.       Footwear       1.5       82.6         03.2.1.1.       Men's footwear       0.6       80.2         03.2.1.2.       Women's footwear       0.4       73.4         03.2.1.3.       Children's footwear       0.3       90.4	88.8 89.3 97.8 101.3
03.1.2.3.       Children's clothing       0.7       96.7         03.2.       Footwear       1.5       82.6         03.2.1.1.       Men's footwear       0.6       80.2         03.2.1.2.       Women's footwear       0.4       73.4         03.2.1.3.       Children's footwear       0.3       90.4	97.8 101.3
03.2.       Footwear       1.5       82.6         03.2.1.1.       Men's footwear       0.6       80.2         03.2.1.2.       Women's footwear       0.4       73.4         03.2.1.3.       Children's footwear       0.3       90.4	00.7
03.2.1.2.       Women's footwear       0.4       73.4         03.2.1.3.       Children's footwear       0.3       90.4	82.7 82.3
03.2.1.3. Children's footwear 0.3 90.4	80.2 79.8
	73.1 72.4
04. Rent, water, fuel and power 16.3 113.4 1	90.9 90.8
·	12.2 112.2
	04.0 104.0
	02.3 102.3
113 0	61.5 161.5 29.5 129.5
	03.5 103.6
	99.4 99.4
	99.7 99.7
	96.9 96.9
05.2 Household textiles 0.6 103.5 1	03.5 103.5
	01.4 101.6
	98.9 99.0
0 1 1	02.7 103.0
	04.9 104.8
	01.2 101.2
	11.2 111.2 <b>23.6 123.7</b>
	17.0
	68.6 168.5
·	23.6 123.9
'	19.6 119.5
	17.3 118.5
07.2 Equipment operations of personal transportation 3.2 117.0 1	18.1 117.5
·	23.6 123.8
	81.2 81.0
	00.0 100.0
	14.6 114.5
1 9 11	85.7 84.8
	00.1 100.1
	43.5 143.5 <b>108.9</b>
	07.5
	07.1 107.1
	10.4 112.2
g ·	10.2 110.2
	07.7 107.7

December 2007=100

								Decembe	er 2007=100
11-12	12-12	01-13	02-13	03-13	04-13	05-13	06-13	07-13	08-13
113.1	114.1	115.2	116.5	116.8	116.6	115.5	114.8	113.8	113.7
118.2	121.1	123.8	127.0	128.6	128.1	124.9	123.1	121.1	120.7
118.5	121.5	124.4	127.8	129.4	129.0	125.5	123.7	121.6	121.1
127.5	127.6	128.2	128.5	128.6	128.3	128.6	128.4	128.2	128.3
119.0	119.3	119.4	119.4	119.5	119.5	119.4	119.0	118.9	118.5
124.1	123.3	123.0	123.6	123.0	123.1	122.3	122.7	121.5	122.3
117.9	118.9	119.4	118.5	118.3	117.9	116.5	115.8	114.6	114.7
117.7	117.6	117.2	116.6	116.6	116.3	115.5	115.1	115.0	114.5
134.2	134.6	134.5	137.9	145.3	147.8	154.1	159.6	171.2	166.4
94.0	113.2	131.9	154.4	160.7	156.9	131.8	118.1	98.8	99.4
129.1	127.8	126.4	124.4	125.1	124.9	124.9	124.5	123.6	122.8
113.5	113.1	113.1	113.4	113.5	113.6	113.8	113.5	113.5	113.0
112.8	113.0	113.6	113.6	113.1	112.9	113.3	113.2	113.2	112.8
121.8	122.4	123.7	124.1	122.5	122.9	123.0	123.2	122.9	122.2
108.3 128.5	108.2 128.9	108.5 128.8	108.3 129.2	108.4 129.1	107.8 129.0	108.4 129.7	108.1 129.5	108.3 129.5	108.1 129.3
114.0	120.9	114.1	114.6	114.6	114.3	114.8	129.5	129.5	114.6
142.6	142.9	143.2	143.4	143.4	143.4	144.3	143.7	143.9	143.6
88.8	88.6	87.9	87.3	87.1	87.0	86.7	85.6	85.0	84.9
91.3	91.2	90.3	89.5	89.2	89.2	88.9	87.7	87.0	86.7
86.2	85.9	83.9	82.8	82.4	82.3	81.4	79.6	78.6	78.0
89.3	89.1	88.7	87.9	87.6	87.6	87.7	86.7	85.7	86.4
100.9	100.7	100.5	99.9	99.7	99.7	99.9	99.0	98.8	97.5
82.3	82.3	81.9	81.8	81.6	81.5	81.1	80.3	80.1	80.3
79.8	79.8	79.3	79.1	78.8	78.7	78.0	76.8	76.3	75.7
72.5	72.5	72.0	72.0	71.8	71.6	71.6	70.9	70.9	70.6
90.8	90.8	90.7	90.7	90.3	90.3	89.7	89.2	89.2	91.4
112.6	112.6	112.7	112.7	112.6	112.5	112.4	112.9	112.7	112.8
104.2	104.0	104.0	104.0	104.0	104.0	104.0	104.6	104.6	104.6
102.2	102.7	102.7	102.7	102.8	103.0	102.4	103.8	103.5	103.4
161.5	161.5	163.5	164.3	164.3	164.3	164.3	164.3	164.3	164.3
130.0	130.5	130.7	130.6	129.9	129.6	129.2	128.7	128.1	128.5
103.6	103.9	104.0	104.1	104.1	104.2	104.1	104.0	103.9	104.0
99.4 99.8	99.7 100.0	99.7 100.0	99.7 100.0	99.7 100.0	99.7 100.0	99.7 100.0	99.4 99.6	99.1 99.3	99.2 99.4
99.0 96.9	96.9	96.9	96.9	97.3	97.3	97.3	99.0 97.1	99.3 97.1	99.4 97.8
102.2	102.5	102.5	102.4	102.4	102.4	102.7	102.6	102.6	102.4
102.2	102.3	102.3	102.7	102.4	102.7	102.7	102.8	103.1	103.1
101.1	101.1	101.1	102.7	102.7	102.7	102.3	102.5	102.3	102.5
103.4	104.5	104.5	103.7	103.6	103.5	103.4	103.1	103.0	103.5
104.8	104.9	104.9	104.9	105.5	105.9	105.7	106.0	105.7	105.0
101.5	101.9	101.9	101.9	102.3	102.3	102.4	101.9	101.9	102.3
111.3	111.3	110.7	110.7	110.8	110.7	110.7	110.7	110.8	111.4
123.8	123.6	123.6	123.6	123.6	123.6	123.6	123.4	122.3	121.7
117.1	116.8	116.7	116.8	116.8	116.8	116.7	116.3	114.7	114.1
169.2	169.4	170.1	170.1	170.1	170.1	170.1	171.0	171.0	170.6
124.0	123.8	123.6	123.7	123.7	123.7	124.1	124.1	124.1	123.8
119.2	119.3	118.7	118.5	118.4	118.9	119.1	118.8	118.7	119.2
118.4	118.4	117.9	118.0	117.7	117.9	118.1	118.1	118.0	118.1
117.2	117.2	116.2	115.9	115.8	116.6	116.6	116.2	115.9	116.6
123.4	123.8	123.5	123.5	123.6	123.9	124.2	123.8	124.0	124.7
<b>81.0</b> 100.0	<b>82.3</b> 100.0	<b>82.3</b> 100.0	<b>82.3</b> 100.0	<b>82.3</b> 100.0	<b>82.3</b> 100.0	<b>82.2</b> 100.0	<b>82.2</b> 100.0	<b>82.2</b> 100.0	<b>82.2</b> 100.0
100.0 114.7	100.0 114.9	100.0 114.8	100.0 <b>114.6</b>	100.0 <b>114.4</b>	100.0 <b>114.4</b>	100.0 114.4	114.5	100.0 114.6	100.0 115.0
85.0	85.8	85.1	84.2	84.3	83.8	84.1	84.1	83.7	83.2
100.2	99.8	99.8	99.8	99.8	99.8	99.8	99.8	99.6	100.0
143.6	143.6	143.6	143.6	143.6	143.4	143.4	143.4	143.4	144.0
108.9	109.0	108.9	108.9	108.9	108.9	108.9	109.3	109.3	109.3
108.2	108.8	108.9	109.0	108.9	109.0	109.1	109.5	109.6	110.2
107.7	108.4	108.5	108.6	108.6	108.7	108.8	109.3	109.4	110.0
112.2	111.4	111.8	111.8	111.0	111.0	111.1	111.2	111.0	111.6
113.3	108.6	110.5	110.7	105.6	105.6	108.4	107.9	107.1	107.5
107.8	108.1	108.8	109.2	109.2	109.2	109.2	109.2	109.2	109.4

# Monthly Changes of CPI

Code	Groups	08-12	09-12	10-12	11-12
000000	Total of all items	0.4	0.2	0.2	0.2
01.	Food, and non-alcoholic beverages	0.8	0.5	0.2	-0.1
01.1.	Food	0.9	0.6	0.2	-0.1
01.1.1.	Bread and cereals	0.1	0.1	0.2	0.3
01.1.2.	Meat	0.1	0.1	1.3	-0.2
01.1.3. 01.1.4.	Fish Milk chaose and aggs	0.3 1.4	1.7 1.2	2.0 0.6	1.7 0.7
01.1.4.	Milk, cheese, and eggs Oils and fats	0.1	1.2	0.8	0.7
01.1.6.	Fruits	1.1	0.9	0.7	-8.8
01.1.7.	Vegetables in cluded potatoes	3.7	0.8	-4.1	6.1
01.1.8.	Sugar ,jam honey, syrup, chocolates and sweets	0.4	0.0	-0.2	-0.1
01.1.9.	N.e.c. Food	0.1	0.0	0.2	0.2
01.2.	Non-acoholic beverages	0.1	-0.1	1.4	1.1
01.2.1.	Coffee, tea and cacao	0.0	-0.1	4.2	3.3
01.2.2.	Mineral water beverages and soft beverages	0.1	-0.1	-0.1	0.0
02.	Alcoholic bevereges and tobacco	0.1	1.6	1.5	0.2
02.1.	Alcoholic beverages	0.1	-0.3	1.4	-0.1
02.2.	Tobacco	0.0	3.1	1.5	0.3
<b>03</b> . 03.1.	Clothing and footwear	<b>-0.8</b> -1.0	<b>0.2</b> 0.3	<b>0.5</b> 0.9	<b>-0.1</b> -0.1
03.1.	Clothing Men's clothing	-1.0 -0.5	0.8	-0.1	-0.1
03.1.2.1	Women's clothing	-1.7	-0.8	0.6	-0.2
03.1.2.3.	Children's clothing	-1.6	1.2	3.6	-0.4
03.2.	Footwear	-0.2	0.0	-0.5	0.0
03.2.1.1.	Men's footwear	-0.1	0.0	-0.5	0.0
03.2.1.2.	Women's footwear	-0.6	-0.3	-1.0	0.2
03.2.1.3.	Children's footwear	0.0	0.5	0.0	0.0
04.	Rent, water, fuel and power	0.1	-1.0	0.0	0.3
04.1	Rent	0.0	-2.3	0.0	0.2
04.3	Maintenance	-0.1	0.0	0.0	-0.1
04.4	Supplying with water	0.0	0.0	0.0	0.0
04.5	Fuel and power	0.2	0.2	0.0	0.4
05.	Furniture household and maintenance	0.0	0.0	0.1	0.1
05.1. 05.1.1.	Decor furniture, carpec, floor coverings and repairs Furniture and major household appliances	0.0 0.0	-0.2 -0.2	0.0 0.0	0.1 0.1
05.1.1.	Carpec and other floor coverings	0.0	0.0	0.0	0.0
05.1.2.	Household textiles	0.0	0.0	0.0	-1.3
05.3	Household appliances	-0.1	0.2	0.2	0.4
05.3.1.2.	Washing, drying and sink machine	0.0	0.2	0.1	2.0
05.3.1.3.	Cooking equipment	-0.4	0.0	0.3	0.4
05.3.1.4.	Heats and air conditionig	0.1	1.0	-0.1	0.0
05.4	Glasswares table-cloths and kitchen utensils	0.0	0.2	0.0	0.2
05.6.	Goods and services for household maintenance	0.1	-0.1	0.0	0.0
06.	Medical care	0.0	0.0	0.1	0.1
06.1	Medicments and other pharmaceutical product	0.0	0.1	0.1	0.0
06.2	Medical, premedical and dental services	0.0	0.0	-0.1	0.4
06.3	Hospital services	0.1	-0.3	0.2	0.1
<b>07</b> . 07.1	Transport Purchase of transportation vehicles	<b>0.6</b> 0.2	<b>0.6</b> 0.8	- <b>0.1</b> 1.0	<b>-0.2</b> -0.1
07.1	Equipment operations of personal transportation	1.1	1.0	-0.6	-0.1
07.2	Transportation services	0.1	-0.1	0.2	-0.2
08.	Communication	0.0	0.1	-0.2	0.0
08.1.1.	Mail service	0.0	0.0	0.0	0.0
09.	Recreation and culture	0.4	0.5	-0.1	0.1
09.1.	Audiovisual, photografic equipment and their repair	0.3	0.0	-1.0	0.2
09.4	Entertaiment and cultural services	1.9	0.0	0.0	0.1
09.5.	Newspapers, books and scholarship equipment	0.0	1.1	0.0	0.0
10.	Education service	0.0	0.0	1.9	0.0
11.	Hotels, coffe-house and restaurants	0.0	0.2	0.2	0.4
11.1.	Catering	0.0	0.1	0.0	0.5
11.2	Booking service	0.0	0.9	1.6	0.0
12.	Goods and different services	0.0	0.4	0.0	2.8
12.1	Personal care	0.1	0.1	0.0	0.1

6

Decem	hor	200	7_1	INN

							Decemi	er 2007=100
12-12	01-13	02-13	03-13	04-13	05-13	06-13	07-13	08-13
0.9	1.0	1.1	0.3	-0.1	-1.0	-0.6	-0.8	-0.1
2.4	2.2	2.6	1.2	-0.4	-2.5	-1.4	-1.7	-0.4
2.6	2.3	2.8	1.3	-0.4	-2.7	-1.4	-1.7	-0.4
0.1	0.5	0.2	0.1	-0.2	0.2	-0.2	-0.1	0.1
0.3	0.0	0.0	0.1	0.0	-0.1	-0.3	-0.1	-0.3
-0.6	-0.3	0.5	-0.5	0.1	-0.6	0.3	-1.0	0.7
0.9	0.4	-0.7	-0.2	-0.3	-1.2	-0.6	-1.0	0.1
0.0	-0.3	-0.5	0.0	-0.3	-0.7	-0.4	-0.1	-0.4
0.3	-0.1	2.5	5.4	1.7	4.3	3.5	7.3	-2.8
20.4	16.5	17.0	4.1	-2.4	-16.0	-10.4	-16.3	0.6
-1.0	-1.1	-1.5	0.5	-0.1	0.0	-0.3	-0.7	-0.7
-0.3	0.0	0.3	0.0	0.1	0.2	-0.3	0.0	-0.4
0.1	0.6	0.0	-0.5	-0.2	0.4	-0.1	0.0	-0.3
0.5	1.1	0.3	-1.3	0.4	0.0	0.2	-0.3	-0.5
-0.1	0.3	-0.2	0.0	-0.6	0.5	-0.2	0.1	-0.2
<b>0.3</b> 0.5	- <b>0.1</b> -0.4	<b>0.3</b> 0.5	<b>0.0</b> 0.0	<b>-0.1</b> -0.3	<b>0.6</b> 0.5	- <b>0.2</b> 0.1	<b>0.0</b> -0.1	<b>-0.2</b> -0.2
0.5	0.2	0.5	0.0	0.0	0.6	-0.4	0.1	-0.2
-0.2	-0.8	-0.6	-0.3	- <b>0</b> .1	- <b>0.4</b>	-1.2	- <b>0.9</b>	-0.2
-0.2	-1.0	-0.8	-0.3	-0.1	-0.4	-1.2	-1.1	-0.2
-0.3	-2.4	-1.2	-0.5	-0.1	-1.2	-2.2	-1.2	-0.8
-0.2	-0.4	-0.9	-0.4	0.0	0.2	-1.2	-1.8	0.7
-0.2	-0.2	-0.6	-0.2	0.0	0.2	-0.9	-0.3	-1.3
0.0	-0.4	-0.1	-0.3	-0.1	-0.5	-1.0	-0.6	0.2
0.0	-0.7	-0.3	-0.3	-0.1	-1.0	-1.5	-0.6	-0.8
-0.1	-0.6	0.0	-0.3	-0.3	0.0	-1.0	0.1	-0.5
0.0	-0.2	0.0	-0.4	0.0	-0.7	-0.6	-1.8	2.5
0.0	0.1	0.0	-0.2	0.0	-0.1	0.4	-0.1	0.1
-0.2	0.0	0.0	0.0	0.1	0.0	0.6	0.0	0.0
0.5	0.0	0.0	0.1	0.3	-0.7	1.4	-0.3	-0.1
0.0	1.2	0.5	0.0	0.0	0.0	0.0	0.0	0.0
0.4	0.2	-0.1	-0.5	-0.3	-0.3	-0.4	-0.4	0.3
0.3	0.1	0.1	0.0	0.1	0.0	-0.1	-0.1	0.1
0.2	0.0	0.0	0.0	0.0	0.0	-0.3	-0.3	0.2
0.3	0.0	0.0	0.0	0.0	0.0	-0.3	-0.4	0.1
0.0	0.0	0.0	0.3	0.0	0.0	-0.2	0.0	0.7
0.3	0.0	-0.1	0.0	0.0	0.3	-0.1	0.0	-0.2
0.2	0.1	0.3	0.1	-0.1	0.1	0.1	0.2	0.0
0.0 1.1	0.0 0.0	1.6 -0.8	-0.1 0.0	-0.6 -0.1	0.2 -0.2	0.2 -0.2	-0.2 -0.1	0.2 0.5
0.1	0.0	0.0	0.6	0.3	-0.2	0.3	-0.1	-0.7
0.4	0.0	0.0	0.4	0.0	0.0	-0.4	0.0	0.3
0.1	-0.5	-0.1	0.1	0.0	0.0	0.0	0.1	0.5
-0.2	0.0	0.0	0.0	0.0	0.0	-0.1	-1.0	-0.4
-0.3	0.0	0.0	0.0	0.0	-0.1	-0.3	-1.4	-0.5
0.1	0.4	0.0	0.0	0.0	0.0	0.6	0.0	-0.3
-0.1	-0.2	0.1	0.0	0.0	0.3	0.0	0.0	-0.2
0.1	-0.6	-0.1	-0.1	0.4	0.1	-0.3	-0.1	0.5
0.1	-0.5	0.1	-0.2	0.1	0.2	-0.1	0.0	0.1
-0.1	-0.8	-0.3	-0.1	0.7	0.0	-0.3	-0.3	0.6
0.3	-0.2	0.0	0.1	0.2	0.3	-0.3	0.2	0.5
1.5	0.0	0.0	0.0	0.0	0.0	0.0	0.0	0.1
0.0	0.0	0.0	0.0	0.0	0.0	0.0	0.0	0.0
0.2	-0.1	-0.1	-0.2	0.0	0.1	0.0	0.1	0.3
0.9	-0.8	-1.0	0.1	-0.6	0.4	0.0	-0.5	-0.6
-0.4	0.0	0.0	0.0	0.0	0.0	0.0	-0.2	0.4
0.0	0.0	0.0	0.0	-0.1	0.0	0.0	0.0	0.4
0.0	0.0	0.0	0.0	0.0	0.0	0.3	0.0	0.0
0.6	0.1	0.1	0.0	0.1	0.1	0.4	0.0	0.6
0.7	0.1	0.1	0.1	0.1	0.1	0.5	0.0	0.6
-0.7	0.3	0.0	-0.8	0.1	0.1	0.0	-0.1	0.5
-4.2	1.8	0.1	-4.6	0.0	2.6	-0.4	-0.8	0.4
0.3	0.6	0.4	0.0	0.0	0.0	0.0	0.0	0.1

# Yearly changes in CPI

%

		08-11	09-11	10-11	11-11
000000	Total of all items	2.8	2.6	2.4	2.5
01.	Food, and non-alcoholic beverages	4.2	4.2	3.4	3.4
01.1.	Food	4.3	4.3	3.5	3.4
01.1.1.	Bread and cereals	-0.1	-0.1	0.1	0.5
01.1.2.	Meat	1.5	1.7	3.0	2.6
01.1.3.	Fish	-1.8	-0.7	1.4	2.8
01.1.4.	Milk, cheese, and eggs	4.7	4.9	4.4	4.1
01.1.5.	Oils and fats Fruits	0.0 18.2	1.3	2.0 17.0	3.1 13.5
01.1.6. 01.1.7.	Vegetables included potatoes	13.1	17.0 12.7	17.0	3.7
01.1.7.	Sugar ,jam honey, syrup, chocolates and sweets	0.1	-0.9	-1.4	-1.4
01.1.9.	N.e.c. Food	0.7	0.9	1.0	1.2
01.2.	Non-acoholic beverages	1.6	1.2	2.3	3.4
01.2.1.	Coffee, tea and cacao	1.6	1.5	5.4	8.9
01.2.2.	Mineral water beverages and soft beverages	1.6	1.0	0.6	0.5
02.	Alcoholic bevereges and tobacco	1.1	2.6	4.2	4.0
02.1.	Alcoholic beverages	1.7	1.3	2.8	2.7
02.2.	Tobacco	0.6	3.7	5.3	5.1
03.	Clothing and footwear	-2.3	-2.1	-2.0	-2.1
03.1.	Clothing	-2.3	-2.2	-1.7	-2.0
03.1.2.1	Men's clothing	-2.0	-1.3	-2.1	-2.3
03.1.2.2.	Women's clothing	-2.5	-3.5	-3.1	-3.7
03.1.2.3.	Children's clothing	-4.4	-3.2	-0.1	-0.6
03.2.	Footwear	-2.2	-2.0	-2.8	-2.3
03.2.1.1.	Men's footwear	-2.5	-2.5	-3.3	-2.5
03.2.1.2.	Women's footwear	-2.9	-3.0	-3.9	-3.6
03.2.1.3.	Children's footwear	-2.6	-2.1	-2.3	-2.0
04.	Rent, water, fuel and power	1.4	0.1	0.0	0.4
04.1	Rent	1.3	-1.5	-1.5	-1.3
04.3	Maintenance	-0.2	-0.1	-0.1	-0.1
04.4	Supplying with water	21.8	21.8	21.8	21.8
04.5 <b>05</b> .	Fuel and power Furniture household and maintenance	0.6 <b>1.5</b>	0.8 <b>1.3</b>	0.6 <b>1.4</b>	1.0 <b>1.3</b>
05. 05.1.	Decor furniture, carpet, floor coverings and repairs	1.0	0.8	0.8	0.9
05.1.	Furniture and major household equipment	0.9	0.8	0.8	0.9
05.1.1.	Carpet and other floor coverings	1.8	1.8	2.0	2.0
05.2	Household textiles	0.6	0.6	0.4	-0.9
05.3	Household appliances	0.6	0.6	1.2	1.5
05.3.1.2.	Washing, drying and dishwshing machine	1.0	1.3	1.0	2.9
05.3.1.3.	Cooking equipment	0.1	0.0	0.8	0.9
05.3.1.4.	Heats and air condition	3.3	3.4	3.5	3.2
05.4	Glasswares, table-cloths and kitchen utensils	0.4	0.6	0.6	0.8
05.6.	Goods and services for household maintenance	0.1	0.0	0.0	0.0
06.	Medical care	3.2	1.7	1.6	1.7
06.1	Medicments and other pharmaceutical product	3.7	1.9	1.7	1.8
06.2	Medical, premedical and dental services	1.6	1.6	1.5	1.9
06.3	Hospital services	2.7	1.0	1.0	1.0
07.	Transport	4.4	4.6	4.1	3.4
07.1	Purchase of transport vehicles	2.2	2.7	3.4	3.7
07.2	Equipment operations of personal transportation	5.5	5.6	4.5	3.2
07.3	Transport services	4.1	4.2	4.1	3.5
08.	Communication	-0.1	0.0	-0.3	-0.3
08.1.1.	Mail service	0.0	0.0	0.0	0.0
09.	Recreation and culture	2.2	1.6	1.4	1.5
09.1.	Audiovisual, photografic equipment and their repair	-3.1	-3.0	-3.0	-2.9
09.4 09.5.	Entertaiment and cultural services	1.5 3.6	1.4 2.2	0.7 2.2	0.7 2.2
09.5. <b>10</b> .	Newspapers, books and scholar equipment  Education service	3.0 1.4	1.5	1.9	1.9
10.	Hotels, coffe-house and restaurants	1.9	2.0	1.7	1.7
11.1.	Catering	2.0	2.0	1.7	1.7
11.2	Accommodation booking service	1.0	1.9	1.6	1.6
12.	Goods and varios services	5.9	6.0	7.7	10.6
12.1	Personal care	2.2	1.8	1.8	1.7

							Decembe	er 2007=100
12-12 12-11	01-13 01-12	02-13 02-12	03-13 03-12	04-13 04-12	05-13 05-12	06-13 06-12	07-13 07-12	08-13 08-12
2.4	2.7	2.5	2.4	2.3	2.1	2.3	1.6	1.2
3.6	4.4	4.9	5.6	5.7	4.9	5.4	4.0	2.8
3.6	4.5	4.9	5.8	5.8	5.0	5.5	4.1	2.8
0.6	1.2	1.3	1.2	1.1	1.4	1.2	1.2	1.3
2.1 1.1	1.7 1.6	1.7 1.4	1.8 1.0	1.8 1.2	1.6 1.8	1.3 3.6	1.2 3.6	0.8 4.0
3.7	4.0	3.3	2.1	1.4	1.0	1.9	0.9	-0.3
3.1	2.8	2.2	2.0	1.8	0.4	0.1	0.2	-0.3
11.2	8.3	6.3	9.9	8.1	5.7	10.8	19.4	14.8
9.0	16.7	20.8	24.6	28.3	28.6	30.6	11.7	8.4
-2.8	-3.6	-4.7	-3.9	-3.8	-3.2	-3.3	-4.1	-5.2
0.8	0.7	0.9	0.6	0.7	1.0	0.7	0.6	0.1
3.2 9.4	3.7 10.5	3.7 10.8	3.1 9.0	3.1 8.8	3.3 8.8	3.0 8.9	2.9 8.6	2.5 8.0
-0.1	0.2	0.0	0.1	0.0	0.0	-0.2	-0.1	-0.4
3.8	3.8	3.9	3.6	3.5	4.3	4.1	4.1	3.9
2.0	1.5	1.7	1.4	1.1	1.9	2.0	1.9	1.6
5.3	5.6	5.6	5.4	5.4	6.2	5.9	6.0	5.7
-2.3	-3.1	-3.2	-3.4	-3.4	-3.6	-4.5	-4.4	-3.8
-2.3	-3.2	-3.5	-3.6	-3.5	-3.7	-4.5	-4.8	-4.1
-2.7	-4.7	-4.9	-5.1	-5.2	-6.3	-7.6	-8.7	-9.1
-4.0 -0.8	-4.2 -1.3	-4.5 -1.9	-4.6 -1.9	-4.4 -1.9	-3.9 -1.4	-4.7 -1.9	-5.9 0.6	-3.5 0.9
-0.8 -2.4	-1.3 -2.8	-1.9 -2.5	-1.9 -3.1	-1.9 -3.1	-1.4 -3.4	-1.9 -4.4	-3.2	-2.9
-2.5	-2.9	-2.7	-3.1	-3.1	-4.0	-5.7	-5.0	-5.6
-3.7	-4.3	-4.1	-5.1	-5.3	-5.0	-6.0	-4.0	-3.8
-2.0	-2.2	-1.6	-2.0	-2.0	-2.5	-2.7	-1.4	1.1
0.3	0.3	-0.1	-0.5	-0.9	-1.0	-0.5	-0.5	-0.5
-1.6	-1.6	-1.6	-1.9	-2.3	-2.3	-1.7	-1.7	-1.7
0.4	0.4	0.4	0.4	0.7	0.0	1.4	1.2 1.8	1.1
21.8 1.2	19.8 1.4	8.8 0.8	8.8 0.1	1.8 -0.2	1.8 -0.3	1.8 -0.4	-0.7	1.8 -0.5
1.5	1.3	1.4	1.3	1.2	0.7	0.5	0.4	0.5
1.0	1.1	1.4	1.4	0.8	0.0	-0.2	-0.5	-0.3
1.1	1.2	1.5	1.5	0.9	0.0	-0.2	-0.6	-0.5
0.7	0.5	0.5	0.3	0.3	0.3	0.2	0.2	8.0
-0.8	-0.8	-1.0	-0.9	-0.9	-0.7	-0.8	-0.7	-1.0
2.2	1.4	1.8	2.0	2.0	2.1	1.9	1.8	1.9
2.8 2.2	2.0 1.1	4.6 1.1	4.3 1.0	3.5 0.8	3.8 1.2	4.0 1.0	3.6 -0.1	3.8 0.8
3.4	2.5	2.3	2.8	2.9	2.8	2.2	1.9	1.1
1.2	1.1	1.0	1.1	1.1	1.1	0.9	0.9	1.2
0.0	-0.9	-1.1	-1.0	-0.4	-0.5	-0.4	-0.3	0.1
1.5	1.4	1.1	1.1	0.1	0.1	-0.1	-1.0	-1.5
1.6	1.4	1.2	1.3	0.0	-0.1	-0.4	-1.8	-2.4
2.1	2.4	1.6	1.1	1.1	1.0	1.5	1.5	1.2
0.9 <b>3.4</b>	0.6 <b>1.5</b>	0.4 <b>0.6</b>	0.2 <b>-0.7</b>	-0.4 <b>-0.3</b>	-0.1 <b>0.5</b>	0.0 <b>1.1</b>	0.1 <b>0.5</b>	-0.2 <b>0.3</b>
3.8	2.4	1.3	0.3	0.4	0.9	1.4	1.6	1.4
3.1	1.3	-0.1	-1.9	-1.2	0.2	1.4	0.2	-0.4
3.8	1.4	1.3	0.9	1.1	0.9	0.4	0.3	0.8
1.3	1.3	1.3	1.3	1.3	1.3	1.3	1.2	1.3
0.0	0.0	0.0	0.0	0.0	0.0	0.0	0.0	0.0
1.9	1.7	1.5	0.8	0.3	0.4	0.4	0.9	8.0
-0.6	-1.6 0.1	-2.8	-2.9 0.2	-3.3	-2.7 0.2	-1.6	-2.1 1.4	-2.9 0.1
0.3 2.2	-0.1 2.2	-0.3 2.2	-0.3 2.2	-0.3 1.4	-0.3 1.4	-0.3 1.0	1.4 1.0	-0.1 1.4
1.9	1.8	1.8	1.8	1.8	1.8	2.2	2.2	2.2
2.0	1.9	1.9	1.7	1.8	1.5	1.9	2.1	2.7
2.1	2.0	2.1	1.9	2.1	1.7	2.1	2.2	2.8
0.9	1.1	1.0	0.1	0.2	0.3	0.4	1.5	2.0
5.7	7.5	1.4	-3.5	-3.6	-1.0	-1.6	-2.4	-2.0
1.7	2.0	2.2	1.7	1.5	1.7	1.7	1.6	1.6

### **METHODOLOGICAL EXPLANATION**

Consumer Price Index (CPI) is calculated with a new basket of product from January 2008. Weights are based on the results of the Household Budged survey, carried out during October 2006 – September 2007.

December 2007 is considered as the base period (December 2007 = 100)

Previous change of the product basket was from January 2002, where number of the products was increased from 221 to 262 products.

In the new basket the number of product is 272.

The international classification, COICOP, with 12 main groups was introduced to the previous product basket and it will continue to be used with the new product basket.

The index will cover all Albanian (rural and urban) territory. The previous index covered only the urban area.

The product weights will be different for each region.

Prices are collected in main cities of 11 prefectures were Kukes is within the prefecture of Diber.

The Consumer Price Index of Albania is a Laspeyres type index:

$$I_{0,i}^{t} = \frac{\sum_{i} P_{i}^{t} * Q_{i}^{0}}{\sum_{i} P_{i}^{0} * Q_{i}^{0}}$$

With weights ( $w=P^*Q$ ) from base period this is approximated to:

$$I_{0,i}^{t} = \sum_{i} w_{i} * \begin{pmatrix} P_{i}^{t} / P_{i}^{0} \end{pmatrix}$$

In more detail, a price relative is calculated for each item and and region with geometrical mean on the samples of outlets:

$$PR_{t-1,ij}^{t} = \prod_{k=1}^{n} \left( \frac{P_{ijk}^{t}}{P_{ijk}^{t-1}} \right)^{1/n}$$

Monthly chaining gives the price relative from the base period:

$$PR_{0,ij}^t = PR_{0,ij}^1 * \cdots * PR_{t-1,ij}^t$$

The price relatives are aggregated geographically to form product indices on items for whole Albania:

$$I_{0,i}^t = \sum_j r_{ij} * PR_{0,ij}^t \qquad \qquad \sum_j r_{ij} = 1 \quad : \quad \forall_i \qquad \qquad \text{(for all cases)}$$

Aggregation over items then gives the national CPI of Albania:

$$CPI_0^t = \sum_i w_{i.} * I_{0,i}^t \qquad \text{where} \qquad \qquad \sum_i w_{i.} = 1$$

### **Acronyms**

P price

PR price relative

l index

CPI Consumer Price Index

RCPI Regional Consumer Price Index

t time period t t=0 base period

r geographical weights

w item weights

i numbering of regions i numbering of items

The annual rate measures the price change between the current month and the same month of the previous year. This measure is responsive to recent changes in price level but can be influenced by one-off effect in either month.

The monthly rate measures the price changes between current month and previous month. Although up-to-date it can be effect by seasonal and other effects

The 12-month average rate compares average Consumer Price Indices and the latest 12 month to the average of previous 12 month